

Ashmore Emerging Markets Equity Fund 5 year performance review

The past 5 years in Emerging Markets (EM) have been challenging, impacted by a series of global macroeconomic shocks triggering elevated market volatility and gyrations in market leadership. This was exemplified by the MSCI EM returning close to 0%, albeit including an over 90% positive move as well as witnessing its most protracted drawdown in history.

Our EM Equity strategy successfully navigated this backdrop, demonstrating the rigour of our approach that identifies companies with structural competitive advantages which can sustainably compound their earnings. The systematic nature of our process enabled us to exploit market volatility to our advantage; while our well-diversified portfolio, complemented by our overlay of macroeconomic and quantitative tools, saw us perform in a disciplined and consistent manner. The outcome was significant and sustained alpha generation reflected in top decile peer performance.

We look forward to the next cycle, which we expect to be more supportive for EM, with the portfolio invested in a compelling range of stock opportunities. The risk of recession in the developed world would naturally be a headwind, although we also see several strong positive inflections for EM:

- · China policy actions have reversed course and are now pro-business and focused on prioritising economic growth.
- After a period of significant monetary tightening, EM policy is anticipated to reverse providing positive impetus to activity levels
 and liquidity.
- Valuation multiples trade at discounted levels and earnings expectations are prudent providing the basis for positive inflection driven by an EM economic growth recovery.

This paper provides some of the key features of the strategy performance and positioning over its 5-year track record.



Source: Ashmore, MSCI. December 31, 2022. Excess reflects the (net of highest retail share class fees: 1.75%) excess return of Ashmore's EM Equity Composite over the MSCI EM (Net) Index. Past performance is not a reliable indicator of future performance.



Performance summary

Since strategy inception November 30, 2017 to December 31, 2022, our EM Equity Strategy has generated alpha 65% from stock selection and 35% from country allocation. This is consistent with our long-term expectations and our portfolio risk composition. Alpha was generated across a wide spectrum of EM countries and sectors reflecting portfolio diversification, the broad opportunity set and our investment expertise in EM.

Fig 2: Country and sector attribution

	Attribution (%)									
Country	Asset allocation	Security selection	Total							
Top contributors	•	•	•							
China	2.5	11.5	14.0							
South Korea	1.7	2.9	4.6							
Russia	1.3	1.8	3.1							
Mexico	0.4	0.9	1.3							
Taiwan	0.4	0.9	1.3							
Top detractors										
South Africa	-0.1	-2.0	-2.1							
United Arab Emirates	-0.9	-1.2	-2.1							
Brazil	0.8	-1.9	-1.1							
	8.8	16.0	24.8							

	Attribution (%)									
Sector	Asset allocation	Security selection	Total							
Top contributors			,							
Financials	0.0	9.2	9.2							
Information technology	1.7	5.0	6.7							
Consumer discretionary	-1.0	5.1	4.1							
Materials	0.5	3.0	3.5							
Bottom contributors										
Consumer staples	0.0	0.6	0.6							
Industrials	-0.5	0.8	0.3							
Utilities	0.1	0.1	0.2							
Health care	0.7	-1.6	-0.9							
	0.7	24.1	24.8							

Source: Ashmore, MSCI. SICAV EM Equity Fund used as a representative account from December 6, 2017 to December 31, 2022.

China and Hong Kong are combined. Total attribution impacts for countries over +/-0.5% shown only. The modest difference between the excess performance of the EM Equity Composite and SICAV EM Equity representative account has been shared equally between Asset Allocation and Security Selection.

The period witnessed a series of global macroeconomic headwinds triggering market dislocation and investment opportunities. Our disciplined process is designed to minimise drawdowns and to use them to our advantage, thereby enabling the portfolio to recover from prior losses.

Trade wars

During the mid-2018 US-China trade wars several of our Chinese and Taiwanese stocks corrected on elevated headline risk.

We reappraised stock fundamentals which were in most cases broadly unchanged, and the higher upside led us to upgrade our Stock Ratings and in turn to add to positions. These actions were well rewarded; for example, our holding in Silergy, a Taiwanese manufacturer of analogue circuits.

Covid

In early 2020, our macroeconomic process highlighted resilience and expectations of a sharp recovery in North Asia, whilst signalling that Latin America may struggle.

At a sector level, there were significant uncertainties and challenges for Financials, whilst Technology was well placed to benefit from additional demand. These views were reflected in the portfolio.

We also added to several existing holdings that had been unfairly punished in the sell off, e.g. Sinbon, a Taiwanese cable assembler. The 'V' shaped market rally that followed, including a profitless 'tech frenzy', meant our valuation discipline and focus on cash generating firms were key to ensure we only paid for fundamental reality rather than hype. This saw us take profits and trim our exposure to expensive outperformers, for example in China technology.

Russia

As the probability of conflict in Ukraine increased, we reduced our exposure and reallocated energy exposure to the Middle East and Brazil. Our exposure to neighbouring Kazakhstan (e.g. high-quality digital payment company Kaspi) and Poland (e.g. Dino Polska, a supermarket operator) also sold off. This was despite these companies continuing to announce strong results and to execute well. We added exposure to the latter which was rewarded over 2H 2022.

China and global growth

At the beginning of 2022, the operating environment in China became more challenging for consumer-facing businesses, whilst stocks exposed to global cyclicality such as semiconductors were likely to encounter weakening demand.

We revisited our Focus List and reappraised Stock Ratings which led us to rotate away from Chinese consumption to internet-related opportunities, and to reduce our Korean and Taiwanese semiconductor exposure.

Meanwhile we added to consumer staples (primarily in Indonesia, Poland and South Korea) which had de-rated on transitory operating and cost pressures.



Risk summary

Risk management is an integral part of our portfolio construction process. This includes:

- · Calibrated risk limits and diversification which ensure that no single country, sector nor stock dominate.
- A focus on quality and valuation discipline, systematically appraised through our Stock Rating, which frames the bottom-up risk-return opportunity.

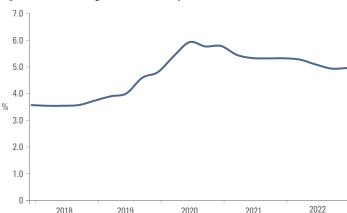
The outcome is: high active share; well diversified track error distribution; and high information ratios.

This approach has seen our alpha generation sustained over the 5 years, despite several gyrations in style market leadership. Towards the end of 2018 'value' was in favour as the world recovered from the trade wars, only for 'growth' to dominate through 2019 and the first half of 2020. When Covid vaccines were introduced towards the end of 2020 'value' overtook once again.

Fig 3: Alpha unimpeded by style rotation



Fig 4: Ex ante tracking error consistency



Source: Ashmore. Rolling 12 months quarterly ex ante tracking error Bloomberg PORT+.

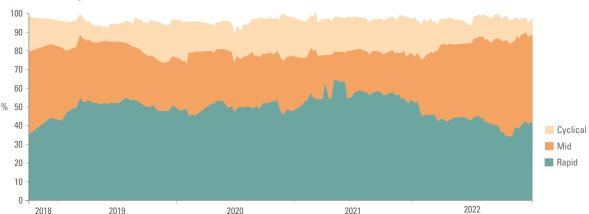
over the MSCI EM (Net) Index.

Past performance is not a reliable indicator of future performance.

Moreover, while our approach consistently targets high quality and sustainable growth company attributes, we invest across companies with a range of different growth drivers: Rapid, Mid and Cyclical. This further diversifies our risk and returns.

- In 2018, cheaper valuations prompted our exposure to Rapid Growers to increase, especially in China following the significant sell off of higher growth stocks.
- Through 2020, our exposure to Cyclical Growers increased as the world recovered from Covid helping the portfolio to perform during the market shift to 'value' factors.
- In 2022, the more challenging and uncertain global backdrop led Cyclical Growers exposure to fall meaningfully and for our exposure to Mid Growers, where there is greater business stability, to increase.
- As we look forward, China reopening and a potential peak in global monetary tightening may offer a more constructive environment for Cyclical Growers.

Fig 5: Diversified growth drivers



Source: Ashmore. MSCI. Ashmore EM Equity SICAV excess returns compared to MSCI EM index.

Past performance is not a reliable indicator of future performance.

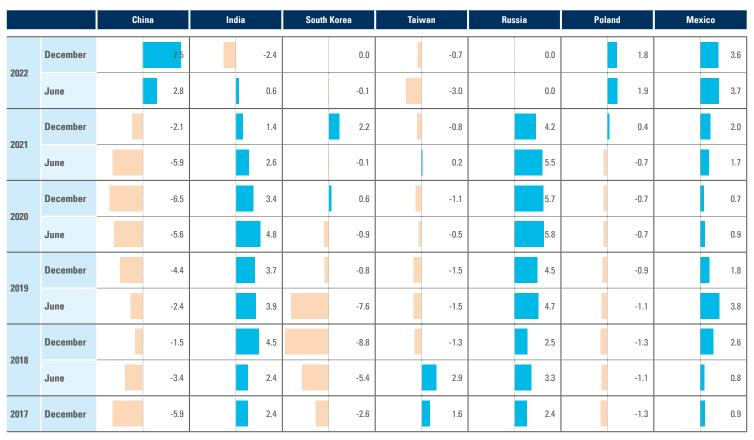


Active management

Country positioning

We provide colour for some of our country position changes and their active weights below.

Fig 6: Country active weight position changes



Source: Ashmore. Active weights are compared to the MSCI Emerging Markets index.

China

Positioning has been dynamic to take advantage of significant volatility and changes in the operating environment. 2023 should see a strong economic rebound whilst valuations are at discounted levels. We are finding attractive investments in leading franchises in gaming, food delivery and e-commerce.

We are also attracted to consumer companies given our expectation for strong growth in retail sales and the service economy.

India

Our consistent overweight position reflecting the country's strong economic growth and rich stock opportunity set. However, as we enter 2023, valuations are stretched and the economy is vulnerable to higher energy prices which has seen our exposure reduce.

Russia

We were significantly overweight position over much of the period due to the bottom up opportunity set for privately-managed and entrepreneurial companies trading at discounted valuations. This required significant adjustments in 2022.

Mexico

Despite a backdrop of sub par economic growth and rising regulatory risk, excessively discounted valuations created an opportunity for stock selection.

In 2023 and beyond, nearshoring presents Mexico with an opportunity for export share gains, whilst 2024 elections may bring some regulatory relief



Active management (continued)

Sector positioning

Our balanced portfolio was able to take advantage of the different industry cycles available from a range of sectors and industries.

Fig 7: Sector active weight position changes

		Communication services		Consumer discretionary		Consumer staples		Energy		Financials		Health care		Industrials		Information technology		Materials	
2022	December		-0.2		1.8		4.9		-2.4		-5.8		5.3		0.6		0.9		-2.9
	June		-1.9		-1.1		3.6		-1.3		-2.7		2.2).3	-	0.1		1.5
2021	December		-3.7		6.2		-1.0		-2.9		-5.5		0.1).2		5.9		2.7
	June		-4.4		4.8		-2.3		-3.3		-2.4		-1.0).5		6.9		2.4
2020	December		-3.7		1.7		1.9		-3.5		1.2		0.0).5		3.9	A control of the cont	0.6
	June		-3.3		4.8		2.5		-3.2		-4.9		1.3	:	2.5		6.0		-3.3
2019	December		-1.8		11.3		-2.2		-2.7		-3.5		2.2	-).1		4.3		-3.1
	June		-2.3		11.8		0.8		-3.9		2.4		-0.1	:	2.3	-	1.7		-5.6
2018	December		3.6		2.9		1.8		-3.4		2.8		0.6		.4	-	0.4		-5.8
	June		-0.4		6.1		-5.5		-1.9		-1.0		2.4	;	3.2		2.2		-3.6
2017	December		-2.0		2.1		-4.9		-2.3		2.0		4.4		3.9	-	1.1		0.6

Source: Ashmore. Active weights are compared to the MSCI Emerging Markets index.

Financials

The country specific nature of earnings drivers for banks means a highly selective investment approach was required; for example, we were persistently overweight Indian financials and underweight Chinese banks.

As we look forward, high interest rates, which buoyed margins for selective financials in 2022, may start to reverse. Meanwhile, in other economies, accelerating loan growth will likely offer alternative opportunities.

CASE STUDIES

ICICI bank: Through 2018 industry non-performing loan formation in India had peaked and private banks were well placed to take market share from poorly managed public banks.

ICICI is a leading private bank, whose quality of operations had undergone meaningful improvement which was undervalued by the market.

The company sustained strong loan growth and improving ROEs and remains a holding.

Edelweiss: Less successfully, we also invested in Edelweiss, which is a diversified financial with expertise in loan recovery and advisory services.

The business struggled post industry funding cost pressures in India caused by problems at peer ILFS.
We exited in 2019.

Tinkoff Bank (TCS): A digital-only Russian financial technology company with a low cost and highly profitable model to take rapid market share.

We, alongside our Fixed Income colleagues, engaged with the company to help improve governance.

The collapse of the dual share classes, among other enhancements, helped drive significant market returns in 2H 2020 – 1H 2021.



Active management (continued)

Semiconductors

We have generally been overweight semiconductors primarily in South Korea and Taiwan.

This has often been expressed by investing in global leaders in niche technology hardware sub-segments in the most profitable segment of larger value chains. While the industry is underpinned by long term structural growth drivers, it behaves cyclically. We are currently in one of the deepest cycle downturns in recent years, which we anticipate troughing in the near term. This will offer strong investment opportunities across an industry with multiple and diverse growth prospects.

CASE STUDY

Aspeed: Taiwanese semiconductor IC design firm with near 50% global share in BMC chips benefiting from server demand growth. We invested in October 2018 during China trade tensions and exited in early 2022 post very strong performance and anticipation of a potential technology downturn.

Renewables/Green economy

We invested in global leaders within the EV and solar supply chain in South Korea and China.

These industries have seen rapid growth yet stock selectivity has been key given increased competition and evolving technological trends. Whilst penetration is low, competition is increasing and there is potential for more demand challenges as subsidy policies change, which imply an even more selective approach in future.

CASE STUDY

Solar modules and polysilicon: We assessed supply chain risks in the solar manufacturing process wary that polysilicon production is concentrated in the Xinjiang region of China which is at the epicentre of allegations of human rights abuses.

We find primary research key to identifying high risk suppliers, which in turn we map to module production companies and eliminate from the investment universe.

We also find engagement with management teams can help to promote: robust policies; third party verification audits; and a strategy of sourcing away from high-risk suppliers.

Telecommunications and utilities

In line with our focus on companies that compound earnings and avoiding low growth stocks, the portfolio has had minimal exposure to telecommunications and utilities. We do not forecast the growth outlook to change over the medium term and hence are unlikely to be adding meaningful exposure.

Healthcare

Overall, our exposure weighed on portfolio returns due to stock specific challenges. We continue to identify numerous compelling long term opportunities in the sector as healthcare remains underserved in EM and many businesses are taking share globally.

Consumer

Consumer brands and franchises have been an overweight as they take advantage of the tailwinds emanating from the secular rise of the EM consumer. Consumer sophistication and demands are increasing, whilst competition is ever present, meaning only the best brands and management teams will be able to take advantage of the opportunity.

CASE STUDIES

Anta: Chinese sportswear remains an underpenetrated segment. Over the five years we have owned the stock, Anta has expanded their brand portfolio, enhanced direct to consumer offerings whilst also enhancing product quality and positioning. We have adjusted position sizing in line with the stock volatility and operating environment and the stock has been a strong performance contributor.

XiabuXiabu: Less successfully, we also invested in XiabuXiabu, a Chinese hotpot QSR operator with attractive store economics. The company has developed and scaled a new brand, CouCou, however, the business faced challenges due to management changes and Covid traffic disruptions.

We have managed the position actively and added to the position recently to benefit from China's reopening.

Conclusion

Our EM Equity portfolio of best-in-class companies employs a systematic investment process to target high alpha.

Our investment approach has been thoroughly stress-tested over the past five years and has consistently demonstrated its discipline and core strengths. We are confident our track record will be sustained and continue to be enhanced over the next five years, and beyond.



Contact

Head office

WC2B 4AF

Ashmore Investment Management Limited 61 Aldwych, London

T: +44 (0)20 3077 6000

(a) @AshmoreEM

www.ashmoregroup.com

Bogota

T: +57 1 316 2070

Dubai

T: +971 440 195 86

Dublin

T: +353 1588 1300

Jakarta

T: +6221 2953 9000

Mumbai

T: +9122 6269 0000

New York

T: +1 212 661 0061

Riyadh

T: +966 11 483 9100

Singapore

T: +65 6580 8288

Tokyo

T: +81 03 6860 3777

Other locations

Shanghai

Bloomberg page

Ashmore <GO>

Fund prices

www.ashmoregroup.com

Bloomberg FT.com Reuters S&P

Lipper

No part of this article may be reproduced in any form, or referred to in any other publication, without the written permission of Ashmore Investment Management Limited © 2023.

Risk warning:

Emerging Markets (EM) carry risks as well as rewards. The Fund invests in EM, which may be more volatile than more mature markets. The value of your investment could go down as well as up. In extreme circumstances, this could result in a total loss of your investment. EM may suffer from liquidity problems; changes in rates of exchange between currencies may cause the value of your investment to decrease or increase; operational risks of investing are higher than in more developed markets. For a full description of these and further risks, you should refer to the latest full prospectus.

Marketing information:

Ashmore SICAV (société d'investissement à capital variable) is regulated by the Commission de Surveillance du Secteur Financier in Luxembourg. Ashmore Investment Management (Ireland) Limited, 32 Molesworth Street, Dublin 2 which is authorised and regulated by the Central Bank of Ireland is the Management Company and Principal Sales Agent and is responsible for the distribution of shares in the Fund and may appoint sub-distributors in accordance with local laws and regulations, including Ashmore Investment Management Limited, 61 Aldwych, London, WC2B 4AE authorised and regulated by the Financial Conduct Authority (FCA) in the UK, where the Fund is marketed in the UK under the FCA's temporary marketing permissions regime, more information regarding this regime may be found on the FCA website and Ashmore Investment Management (US) Corporation, a registered broker-dealer and member of FINRA and SIPC. Representative and paying agent in Switzerland: BNP Paribas Securities Services, Paris, succursale de Zurich, Selnaustrasse 16, 8002 Zurich.

Marketing communications:

- 1. Important information: You should obtain appropriate independent professional advice and a copy of the current UCITS Key Investor Information Document ('KIID') or PRIIPS Key Information Document ('KID') and full prospectus prior to making a decision to invest. Subscriptions will only be received and shares issued based on the current KIID/ KID and full prospectus.
- 2. Copies of the material contracts are available for inspection, and copies of the Articles of Incorporation of the Fund, the current Prospectus, the KIIDs/KIDs of the Fund, the Country Supplement, the Privacy Notice, the latest periodical reports (which form an integral part of this Prospectus), the Available Share Classes Document, as well as the Fund's policies for the exercise of the voting rights, may be obtained in English, free of charge during normal office hours at the registered office of the Fund or from the Fund's local agents, as required by applicable laws and may also be obtained on www.ashmoregroup.com. The KIIDs/ KIDs of the Fund are available in English and/or in the accepted language of the countries where the Fund is registered. The investor complaints handling policy of the Fund, is available in English here.
- 3. This document does not constitute and may not be relied upon as constituting investment advice or an inducement to invest.
- 4. The information contained in this marketing document has been compiled in good faith, but no representation or warranty, express or implied, is made as to its accuracy, completeness or correctness. Save to the extent (if any) that exclusion of liability is prohibited by an applicable law or regulation, Ashmore, its officers, employees, representatives and agents expressly advise that they shall not be liable in any respect for any loss or damage, direct, indirect, consequential or otherwise, however arising (through negligence or otherwise) out of or in connection with any content/omissions from this document.
- 5. Ashmore SICAV shares are not available for sale in jurisdictions that prohibit such a sale.
- 6. This document is not available for distribution in such jurisdictions. The Fund's shares are not registered under the US Securities Act of 1933 ('1933 Act') nor is the Fund registered as an investment company under the US Investment Company Act of 1940 ('1940 Act'). Offers/sales of Fund shares will be made in the US only by private placement, to persons qualifying as 'accredited investors' as defined under the 1933 Act and as 'qualified purchasers' as defined under the 1940 Act. To the extent permitted by applicable laws and regulations, Ashmore may provide investors in the Fund with additional portfolio information not routinely available to other investors in the Fund. Ashmore will determine the additional information to be provided. Investors wishing to receive such information should make a request to Ashmore and may be subject to additional confidentiality requirements.
- 7. Ashmore Investment Management (Ireland) Limited acting as Management Company and Principal Sales Agent may decide to terminate the arrangements made for the marketing of this Fund in accordance with Article 93a of Directive 2009/65/EC and Article 32a of Directive 2011/61/EU with regard to cross-border distribution of collective investment undertakings.